Super Flux LED, Common Anode Multi-color LED Square(7.6mm x 7.6mm) with 5mm dome 4 leads



Technical Data Sheet

Features:

- Super flux output.
- Viewing angle =50 degree
- Outstanding material efficiency.
- Reliable and rugged.
- RoHS compliant.

Descriptions:

- This revolutionary package design allows the light designer to reduce the number of LEDs required and provide a more uniform and unique illuminated appearance than with other LED solutions.
- The low profile package can be easily coupled with reflectors or lenses to efficiently distribute light and provide the desired light appearance.

Applications:

- Automotive lighting.
- Electronic signs and signals.
- Special lighting application.

Spec No.: U48
Issue No.: G-Rev-4
Luckylight Electronics Co., Ltd

Copyright © 2017 Luckylight All Rights Reserved Page: 1 /

http:// www.luckylight.cn Page: 1 / 10

12-Sep-2017

sales@luckylight.cn

Date:

E-mail:

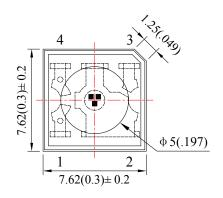
Super Flux LED, Common Anode Multi-color LED Square(7.6mm x 7.6mm) with 5mm dome 4 leads

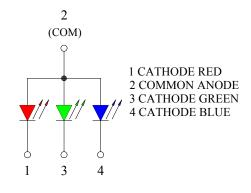


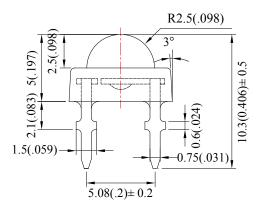
Technical Data Sheet

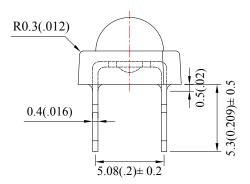
Part No.	Em	itting Color	Lens Color
	R	Red	
U48RGB3C-001-SL	G	Pure Green	Water Clear
	В	Blue	

Package Dimension:









Notes:

- 1. All dimensions are in millimeters (inches).
- 2. Tolerance is ± 0.25 mm (.010") unless otherwise noted.
- 3. Protruded resin under flange is 1.00mm (.039") max.

Spec No.: U48
Issue No.: G-Rev-4
Luckylight Electronics Co., Ltd
Copyright © 2017 Luckylight All Rights Reserved

Date: 12-Sep-2017

E-mail: sales@luckylight.cn

http:// www.luckylight.cn

Page: 2 / 10

Super Flux LED, Common Anode Multi-color LED Square(7.6mm x 7.6mm) with 5mm dome 4 leads



Technical Data Sheet

Absolute Maximum Ratings at Ta=25℃

Parameters		Symbol	Max.	Unit
	R		60	
Power Dissipation	G	PD	90	mW
	В	_	90	
Peak Forward Current (Per Chip) (a)		IFP	100	mA
	R		25	
Forward Current (Per Chip) (b)	G	IF	25	mA
	В	_	25	
Reverse Voltage (Per Chip)		VR	5	V
	R		2000	
Electrostatic Discharge (HBM)	G	ESD	400	V
	В	_	400	
Operating Temperature Range		Topr	Topr -40°C to +85°C	
Storage Temperature Range		Tstg	-40°C to +100°C	
Lead Soldering Temperature [4mm (.157") From Body]		Tsld	260°C for 5 Seconds	

Notes:

a. Derate linearly as shown in derating curve.

b. Duty Factor = 10%, Frequency = 1 kHz.

Spec No.: U48

Issue No.: G-Rev-4

Luckylight Electronics Co., Ltd

Copyright © 2017 Luckylight All Rights Reserved

Date: 12-Sep-2017

E-mail: sales@luckylight.cn

http:// www.luckylight.cn

Page: 3 / 10

Super Flux LED, Common Anode Multi-color LED Square(7.6mm x 7.6mm) with 5mm dome 4 leads



Technical Data Sheet

Electrical Optical Characteristics at Ta=25°C

Parameters	Symbol	Emitting Color	Min.	Тур.	Max.	Unit	Test Condition
		R	500	1000			
Luminous Intensity ^(a)	IV	G	1000	2000		mcd	IF=20mA
		В	200	500			
	_	R		50			
Viewing Angle (b)	2θ _{1/2}	G		50		Deg	IF=20mA
		В		50			
		R		632			
Peak Emission Wavelength	λр	G		520		nm	IF=20mA
	-	В		468			
		R		624			
Dominant Wavelength(c)	λd	G		525		nm	IF=20mA
	-	В		470			
		R		20			
Spectral Line Half-Width	$\triangle \lambda$	G		35		nm	IF=20mA
	-	В		25			
	_	R	1.60	2.00	2.40		
Forward Voltage	VF	G	2.80	3.20	3.60	V	IF=20mA
		В	2.80	3.20	3.60		
	_	R					
Reverse Current	IR	G			10	μΑ	V _R =5V
		В					

Notes:

- a. Luminous intensity is measured with a light sensor and filter combination that approximates the CIE eye-response curve.
- b. $2\theta_{1/2}$ is the o-axis angle where the luminous intensity is 1/2 the peak intensity.
- c. The dominant wavelength (λ d) is derived from the CIE chromaticity diagram and represents the single wavelength which defines the color of the device.

Spec No.: U48
Issue No.: G-Rev-4
Luckylight Electronics Co., Ltd

Copyright © 2017 Luckylight All Rights Reserved

Date: 12-Sep-2017

E-mail: sales@luckylight.cn http:// www.luckylight.cn

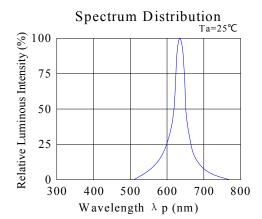
Page: 4 / 10

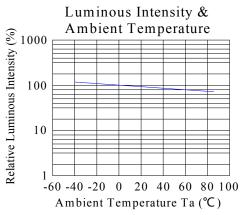
Super Flux LED, Common Anode Multi-color LED Square(7.6mm x 7.6mm) with 5mm dome 4 leads

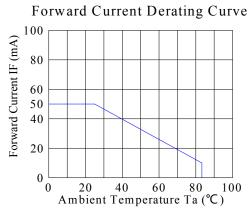


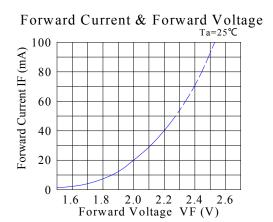
Technical Data Sheet

Typical Electrical / Optical Characteristics Curves (25℃ Ambient Temperature Unless Otherwise Noted) Red:

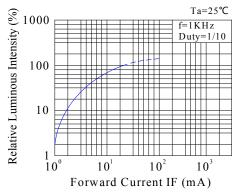


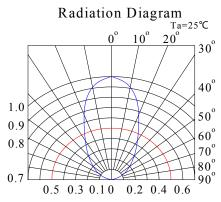






Luminous Intensity & Forward Current





Spec No.: U48
Issue No.: G-Rev-4
Luckylight Electronics Co., Ltd

Copyright © 2017 Luckylight All Rights Reserved

Date: 12-Sep-2017

E-mail: sales@luckylight.cn

http:// www.luckylight.cn

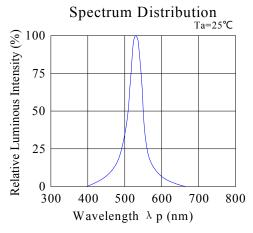
Page: 5 / 10

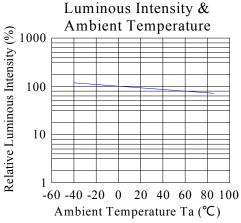
Super Flux LED, Common Anode Multi-color LED Square(7.6mm x 7.6mm) with 5mm dome 4 leads

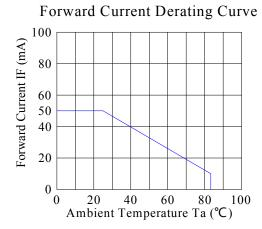
Luckylight

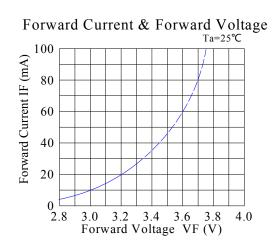
Technical Data Sheet

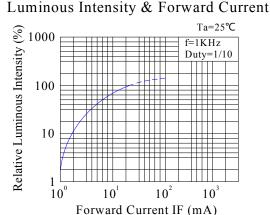
Green:

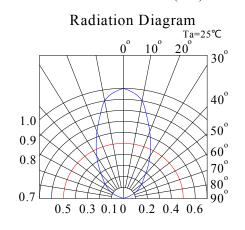












Spec No.: U48

Issue No.: G-Rev-4

Luckylight Electronics Co., Ltd

Copyright © 2017 Luckylight All Rights Reserved

http:// www.luckylight.cn Page: 6 / 10

12-Sep-2017

sales@luckylight.cn

Date:

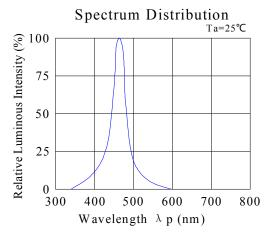
E-mail:

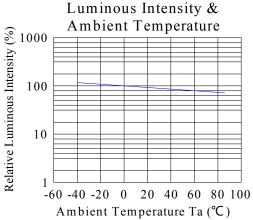
Super Flux LED, Common Anode Multi-color LED Square(7.6mm x 7.6mm) with 5mm dome 4 leads

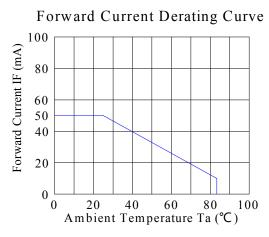
Luckylight

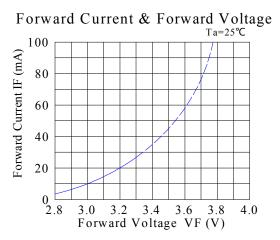
Technical Data Sheet

Blue:

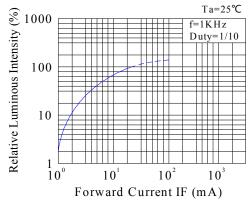


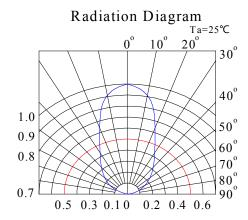






Luminous Intensity & Forward Current





Spec No.: U48

Issue No.: G-Rev-4

Luckylight Electronics Co., Ltd

Copyright © 2017 Luckylight All Rights Reserved

Date: 12-Sep-2017

E-mail: sales@luckylight.cn

http:// www.luckylight.cn

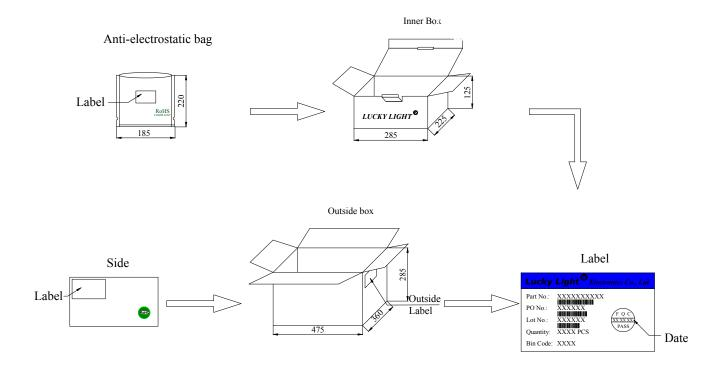
Page: 7 / 10

Super Flux LED, Common Anode Multi-color LED Square(7.6mm x 7.6mm) with 5mm dome 4 leads



Technical Data Sheet

Packing & Label Specifications:



Packing Quantity:

- a. 500 PCS/bag.
- b. 6 Inner Boxes/Outside Box.

Spec No.: U48
Issue No.: G-Rev-4
Luckylight Electronics Co., Ltd
Copyright © 2017 Luckylight All Rights Reserved

Date: 12-Sep-2017

E-mail: sales@luckylight.cn

http:// www.luckylight.cn

Page: 8 / 10

Super Flux LED, Common Anode Multi-color LED Square(7.6mm x 7.6mm) with 5mm dome 4 leads



Technical Data Sheet

CAUTIONS

1. Over-current-proof

Customer must apply resistors for protection, otherwise slight voltage shift will cause big current change (Burn out will happen).

2. Storage

- 2.1 The LEDs should be stored at 30°C or less and 70%RH or less after being shipped from Luckylight and the storage life limits are 3 months. If the LEDs are stored for 3 months or more, they can be stored for a year in a sealed container with a nitrogen atmosphere and moisture absorbent material.
- 2.2 Please avoid rapid transitions in ambient temperature, especially, in high humidity environments where condensation can occur.

3. Cleaning

Use alcohol-based cleaning solvents such as isopropyl alcohol to clean the LEDs if necessary.

4. Lead Forming & Assembly

During lead forming, the leads should be bent at a point at least 1.6mm from the base of LED lens. Do not use the base of the lead frame as a fulcrum during forming. Lead forming must be done before soldering, at normal temperature. During assembly on PCB, use minimum clinch force possible to avoid excessive mechanical stress.

5. Soldering

When soldering, for Lamp without stopper type and must be leave a minimum of 3mm clearance from the base of the lens to the soldering point. Do not apply any external stress to the lead frame during soldering while the LED is at high temperature.

Recommended soldering conditions:

Sold	ering Iron	Wave Soldering		
Temperature	300°C Max.	Pre-heat	100°C Max.	
Soldering Time	g Time 3 sec. Max. (one time only)	Pre-heat Time Solder Wave Soldering Time	60 sec. Max.	
			260°C Max.	
			5 sec. Max.	

Note: Excessive soldering temperature and / or time might result in deformation of the LED lens or catastrophic failure of the LED.

6. Drive Method

An LED is a current-operated device. In order to ensure intensity uniformity on multiple LEDs connected in parallel in an application, it is recommended that a current limiting resistor be incorporated in the drive circuit, in series with each LED as shown in Circuit A below.

Circuit model A

Circuit model B

Spec No.: Issue No.: G-Rev-4 Luckylight Electronics Co., Ltd

Copyright © 2017 Luckylight All Rights Reserved

Date: 12-Sep-2017

sales@luckylight.cn E-mail: http:// www.luckylight.cn

9 / 10 Page:

Super Flux LED, Common Anode Multi-color LED Square(7.6mm x 7.6mm) with 5mm dome 4 leads



Technical Data Sheet

- (A) Recommended circuit
- (B) The brightness of each LED might appear different due to the differences in the I-V characteristics of those LEDs.

7. Repairing

Repair should not be done after the LEDs have been soldered. When repairing is unavoidable, a double-head soldering iron should be used. It should be confirmed beforehand whether the characteristics of the LEDs will or will not be damaged by repairing.

8. ESD (Electrostatic Discharge)

Static Electricity or power surge will damage the LED. Suggestions to prevent ESD damage:

- 8.1. Use a conductive wrist band or anti- electrostatic glove when handling these LEDs.
- 8.2. All devices, equipment, and machinery must be properly grounded.
- 8.3. Work tables, storage racks, etc. should be properly grounded.
- 8.4. Use ion blower to neutralize the static charge which might have built up on surface of the LEDs plastic lens as a result of friction between LEDs during storage and handing.

ESD-damaged LEDs will exhibit abnormal characteristics such as high reverse leakage current, low forward voltage, or "no light up" at low currents.

To verify for ESD damage, check for "light up" and VF of the suspect LEDs at low currents.

The VF of "good" LEDs should be >2.0V@0.1mA for InGaN product and >1.4V@0.1mA for AlInGaP product.

9. Others

- 9.1 The information included in this document reflects representative usage scenarios and is intended for technical reference only.
- 9.2 The part number, type, and specifications mentioned in this document are subject to future change and improvement without notice. Before production usage customer should refer to the latest datasheet for the updated specifications.
- 9.3 When using the products referenced in this document, please make sure the product is being operated within the environmental and electrical limits specified in the datasheet. If customer usage exceeds the specified limits, Luckylight will not be responsible for any subsequent issues.
- 9.4 The LEDs described here are intended to be used for ordinary electronic equipment (such as office equipment, communication equipment and household applications). Consult Luckylight's Sales in advance for information on applications in which exceptional reliability is required, particularly when the failure or malfunction of the LEDs may directly jeopardize life or health, such as in aviation, transportation, traffic control equipment, medical and life support systems and safety devices.

Spec No.: U48
Issue No.: G-Rev-4
Luckylight Electronics Co., Ltd

Copyright © 2017 Luckylight All Rights Reserved Pa

Date: 12-Sep-2017

E-mail: sales@luckylight.cn http:// www.luckylight.cn

Page: 10 / 10