# Luckylight

3.5x2.8mm, 0.2w Mid-power Pure Green LED

2835 Round head Surface Mount PLCC-2 LED

# **Technical Data Sheet**

## Features:

- PLCC-2 package.
- White package.
- Colorless clear window.
- Inter reflector.
- Small viewing angle.
- Suitable for automatic placement equipment.
- Suitable for vapor-phase reflow, Infrared reflow and wave solder processes.
- Available on tape and reel (8mm Tape).
- The product itself will remain within RoHS compliant Version.

## **Descriptions:**

 The RT2835 series is available in soft red, orange, yellow, green, blue and white. Due to the package design, the LED has wide viewing angle and optimized light coupling by inter reflector. This feature makes the SMT TOP LED ideal for light pipe application. The low current requirement makes this device ideal for portable equipment or any other application where power is at a premium.

### **Applications:**

- Indicator and backlight in office and family equipment.
- Flat backlight for LCD's, switches and symbols.
- General use.



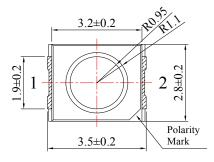
3.5x2.8mm, 0.2w Mid-power Pure Green LED

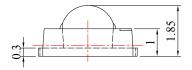
2835 Round head Surface Mount PLCC-2 LED

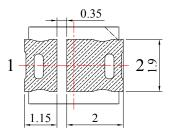
## **Technical Data Sheet**

Part No.	Emitting Color	Lens Color
RT2835PGC-G5-S15	Pure Green	Water Clear

#### Package Dimension:







#### Notes:

- 1. All dimensions are in millimeters (inches).
- 2. Tolerance is  $\pm$  0.25 mm (.010") unless otherwise noted.

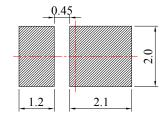
Spec No.: RT2835 Issue No.: G-Rev-5 Luckylight Electronics Co., Ltd Copyright © 2017 Luckylight All Rights Reserved

Polarity

1+ ----

→ - 2





Date:	12-Sep-2017
E-mail:	sales@luckylight.cn
http://	www.luckylight.cn
Page:	2 / 10

# Luckylight

3.5x2.8mm, 0.2w Mid-power Pure Green LED

2835 Round head Surface Mount PLCC-2 LED

### **Technical Data Sheet**

#### Absolute Maximum Ratings at Ta=25℃

Symbol	Max	Unit	
Pd	0.2	W	
IFP	100	mA	
IF	60	mA	
VR	5	V	
ESD	1000	V	
Topr	<b>-40</b> ℃ to +85℃		
Tstg	-40℃ to +85℃		
Tsld	260 °C for 5 Seconds		
	Pd IFP IF VR ESD Topr Tstg	Pd 0.2   IFP 100   IF 60   VR 5   ESD 1000   Topr -40°C to +85   Tstg -40°C to +85	

Notes:

a. Duty Factor = 10%, Frequency = 1 kHz

## Electrical Optical Characteristics at Ta=25°C

Parameters	Symbol	Min.	Тур.	Max.	Unit	Test Condition
Luminous Intensity <sup>(a)</sup>	IV	4500	5500		mcd	IF=60mA
Luminous Flux <sup>(a)</sup>	Φν	15	18		LM	IF=60mA
Viewing Angle	201/2		60		Deg	IF=60mA
Peak Emission Wavelength	λр		520		nm	IF=60mA
Dominant Wavelength <sup>(b)</sup>	λd		525		nm	IF=60mA
Spectral Line Half-Width	$ riangle \lambda$		20		nm	IF=60mA
Forward Voltage <sup>(C)</sup>	VF	2.80	3.20	3.60	V	IF=60mA
Reverse Current	IR			10	μA	VR=5V

Notes:

a. Luminous flux measurement tolerance:  $\pm 10\%$ .

b. Wavelength measurement tolerance: ±1nm

c. Forward voltage measurement tolerance: ±0.1V

Spec No.: RT2835 Issue No.: G-Rev-5 Luckylight Electronics Co., Ltd Copyright © 2017 Luckylight All Rights Reserved Date:12-Sep-2017E-mail:sales@luckylight.cnhttp://www.luckylight.cnPage:3 / 10

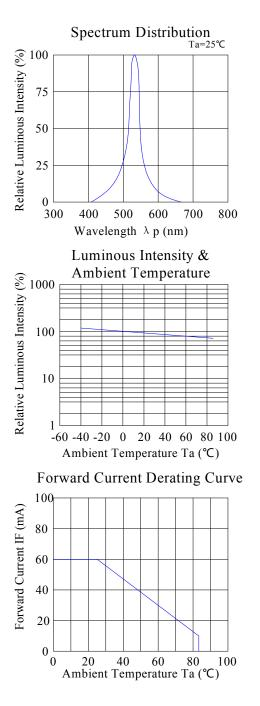
# Luckylight

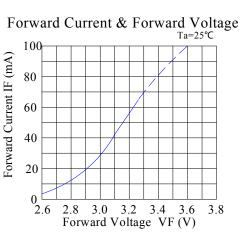
3.5x2.8mm, 0.2w Mid-power Pure Green LED

2835 Round head Surface Mount PLCC-2 LED

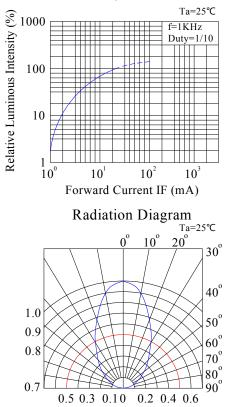
## **Technical Data Sheet**

# Typical Electrical / Optical Characteristics Curves (25°C Ambient Temperature Unless Otherwise Noted)





Luminous Intensity & Forward Current



Spec No.: RT2835 Issue No.: G-Rev-5 Luckylight Electronics Co., Ltd Copyright © 2017 Luckylight All Rights Reserved

Date:	12-Sep-2017
E-mail:	sales@luckylight.cn
http://	www.luckylight.cn
Page:	4 / 10

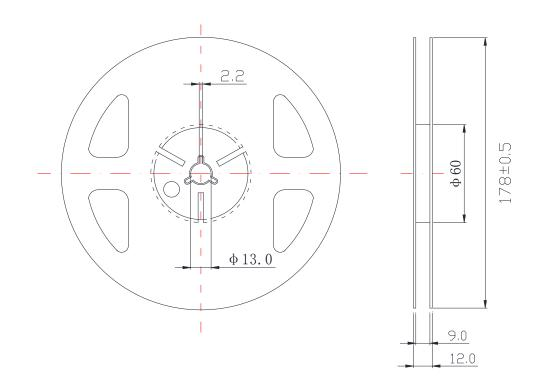
# Luckylight

3.5x2.8mm, 0.2w Mid-power Pure Green LED

2835 Round head Surface Mount PLCC-2 LED

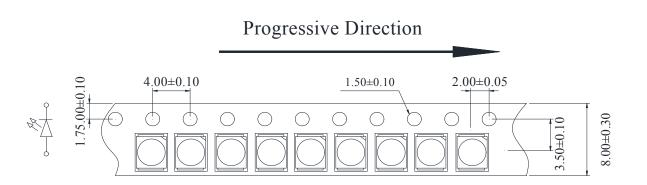
# **Technical Data Sheet**

## **Reel Dimensions:**



## **Carrier Tape Dimensions:**

Loaded quantity 2000 pcs per reel.



Spec No.: RT2835 Issue No.: G-Rev-5 Luckylight Electronics Co., Ltd Copyright © 2017 Luckylight All Rights Reserved Date: 12-Sep-2017 E-mail: sales@luckylight.cn http:// www.luckylight.cn Page: **5 / 10** 

# Luckylight

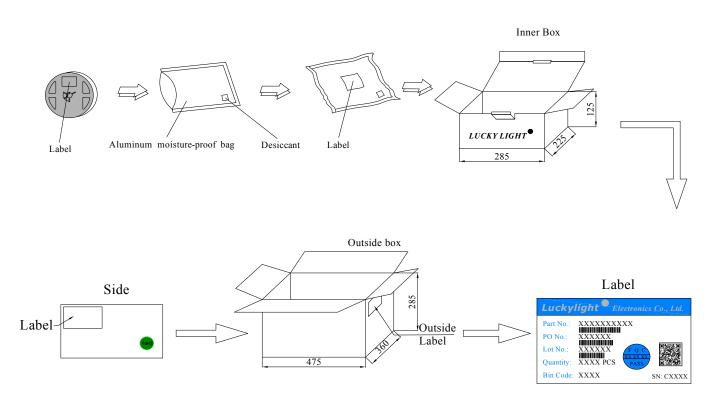
3.5x2.8mm, 0.2w Mid-power Pure Green LED

## 2835 Round head Surface Mount PLCC-2 LED

### **Technical Data Sheet**

## Packing & Label Specifications:

Moisture Resistant Packaging:



Spec No.: RT2835	Date:	12-Sep-2017
Issue No.: G-Rev-5	E-mail:	sales@luckylight.cn
Luckylight Electronics Co., Ltd		www.luckylight.cn
Copyright © 2017 Luckylight All Rights Reserved		6 / <b>10</b>

3.5x2.8mm, 0.2w Mid-power Pure Green LED

# Luckylight

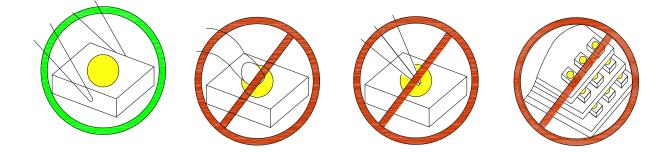
2835 Round head Surface Mount PLCC-2 LED

## **Technical Data Sheet**

# CAUTIONS

#### 1. Handling Precautions:

- 1.1. Handle the component along the side surfaces by using forceps or appropriate tools.
- 1.2. Do not directly touch or handle the silicone lens surface. It may damage the internal circuitry.
- 1.3. Do not stack together assembled PCBs containing exposed LEDs. Impact may scratch the silicone lens or damage the internal circuitry.



Compare to epoxy encapsulant that is hard and brittle, silicone is softer and flexible. Although its characteristic significantly reduces thermal stress, it is more susceptible to damage by external mechanical force. As a result, special handling precautions need to be observed during assembly using silicone encapsulated LED products. Failure to comply might lead to damage and premature failure of the LED.

### 2. Storage

- 2.1. Do not open moisture proof bag before the products are ready to use.
- 2.2. Before opening the package, the LEDs should be kept at 30°C or less and 60%RH or less.
- 2.3. The LEDs should be used within a year.
- 2.4. After opening the package, the LEDs should be kept at 30°C or less and 60%RH or less.
- 2.5. The LEDs should be used within 24 hours after opening the package.
- 2.6. If the moisture adsorbent material has fabled away or the LEDs have exceeded the storage time, baking treatment should be performed using the following conditions. Baking treatment: 65±5°C for 24 hours.

Date:12-Sep-2017E-mail:sales@luckylight.cnhttp://www.luckylight.cnPage:7 / 10

# Luckylight

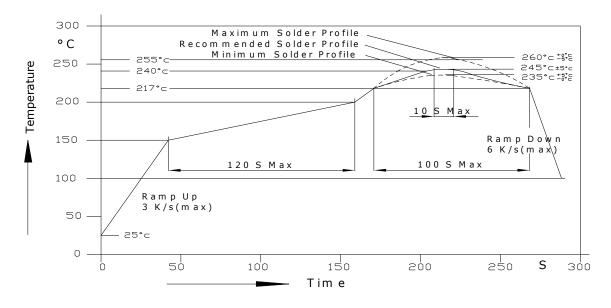
3.5x2.8mm, 0.2w Mid-power Pure Green LED

2835 Round head Surface Mount PLCC-2 LED

## **Technical Data Sheet**

#### 3. Soldering Condition

#### 3.1. Pb-free solder temperature profile



- 3.2. Reflow soldering should not be done more than two times.
- 3.3. When soldering, do not put stress on the LEDs during heating.
- 3.4. After soldering, do not warp the circuit board.
- 3.5. Recommended soldering conditions:

Reflow soldering		Soldering iron		
Pre-heat	150~200°C	Temperature	300°C Max.	
Pre-heat time	120 sec. Max.	Soldering time	3 sec. Max.	
Peak temperature	260°C Max.		(one time only)	
Soldering time	10 sec. Max.(Max. two times)			

3.6. Because different board designs use different number and types of devices, solder pastes, reflow ovens, and circuit boards, no single temperature profile works for all possible combinations.

# Luckylight

3.5x2.8mm, 0.2w Mid-power Pure Green LED

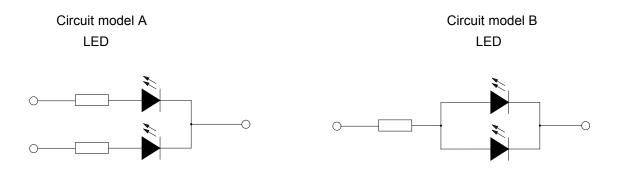
## 2835 Round head Surface Mount PLCC-2 LED

## **Technical Data Sheet**

However, you can successfully mount your packages to the PCB by following the proper guidelines and PCB-specific characterization.

#### 4. Drive Method

4.1. An LED is a current-operated device. In order to ensure intensity uniformity on multiple LEDs connected in parallel in an application, it is recommended that a current limiting resistor be incorporated in the drive circuit, in series with each LED as shown in Circuit A below.



- a. Recommended circuit.
- b. The brightness of each LED might appear different due to the differences in the I-V characteristics of those LEDs.

#### 5. ESD (Electrostatic Discharge):

Static Electricity or power surge will damage the LED. Suggestions to prevent ESD damage:

- Use of a conductive wrist band or anti-electrostatic glove when handling these LEDs.
- All devices, equipment, and machinery must be properly grounded.
- Work tables, storage racks, etc. should be properly grounded.
- Use ion blower to neutralize the static charge which might have built up on surface of the LED's plastic lens as a result of friction between LEDs during storage and handling.

ESD-damaged LEDs will exhibit abnormal characteristics such as high reverse leakage current, low forward voltage, or "no lightup" at low currents. To verify for ESD damage, check for "lightup" and Vf of the suspect LEDs at low currents. The Vf of "good" LEDs should be >2.0V@0.1mA for InGaN product and >1.4V@0.1mA for AlInGaP product.

# Luckylight

3.5x2.8mm, 0.2w Mid-power Pure Green LED

## 2835 Round head Surface Mount PLCC-2 LED

## **Technical Data Sheet**

#### Terms and conditions for the usage of this document

- 1. The information included in this document reflects representative usage scenarios and is intended for technical reference only.
- 2. The part number, type, and specifications mentioned in this document are subject to future change and improvement without notice. Before production usage customer should refer to the latest datasheet for the updated specifications.
- 3. When using the products referenced in this document, please make sure the product is being operated within the environmental and electrical limits specified in the datasheet. If customer usage exceeds the specified limits, Luckylight will not be responsible for any subsequent issues.
- 4. The information in this document applies to typical usage in consumer electronics applications. If customer's application has special reliability requirements or have life-threatening liabilities, such as automotive or medical usage, please consult with Luckylight representative for further assistance.
- 5. The contents and information of this document may not be reproduced or re-transmitted without permission by Luckylight.